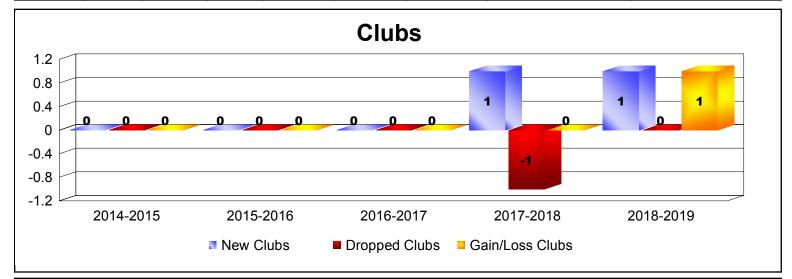
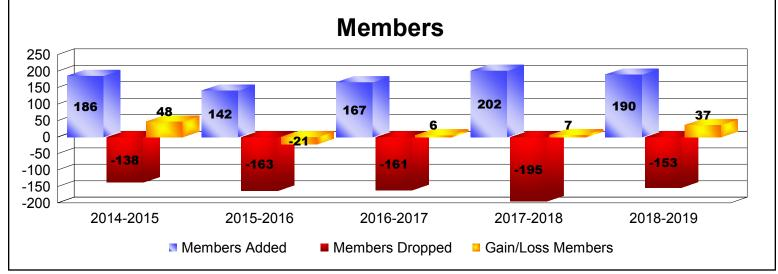
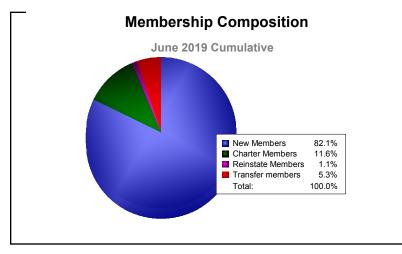
District 111MS

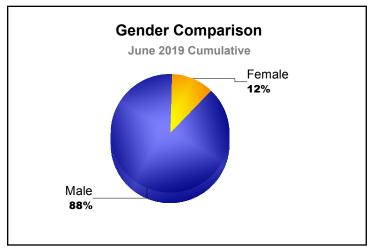
As of June 2019 Cumulative

| Year | New Clubs | Dropped Clubs | Gain/ Loss Clubs | New Members | Charter Members | Reinstate Members | Transfer Members | Total Member Added | Total Members Dropped | Gain/ Loss Members |
|-----------|--------------|------------------|------------------------|----------------|--------------------|----------------------|---------------------|--------------------------|-----------------------------|--------------------------|
| 2014-2015 | 0 | 0 | 0 | 169 | 0 | 2 | 15 | 186 | -138 | 48 |
| 2015-2016 | 0 | 0 | 0 | 129 | 0 | 0 | 13 | 142 | -163 | -21 |
| 2016-2017 | 0 | 0 | 0 | 158 | 0 | 3 | 6 | 167 | -161 | 6 |
| 2017-2018 | 1 | -1 | 0 | 167 | 21 | 4 | 10 | 202 | -195 | 7 |
| 2018-2019 | 1 | 0 | 1 | 156 | 22 | 2 | 10 | 190 | -153 | 37 |
| Average | 0 | 0 | 0 | 156 | 9 | 2 | 11 | 177 | -162 | 15 |









MBR0065 Page 1 of 1 10/3/2019 3:08:17PM